

INTERNATIONAL JOURNAL OF INNOVATIVE RESEARCH IN ELECTRICAL, ELECTRONICS, INSTRUMENTATION AND CONTROL ENGINEERING Vol. 4. Issue 4. April 2016

# Remote Access of Raspberry Pi Robot via Internet

Mrs.Banker S.M<sup>1</sup>, Dindore Onkar L<sup>2</sup>, Jadhav Rohit<sup>3</sup>, Godse Priyanka<sup>4</sup>

Faculty of Department of Electronics, PDEA's Coem, Pune, India<sup>1</sup>

Student of Department of Electronics, PDEA's Coem, Pune, India<sup>2,3,4</sup>

**Abstract:** For awareness environmental condition tell us what is happening by using robotics in the sense of new places. The main purpose of this paper to invent Raspberry pi base robot which can worldwide control wirelessly through internet communication. The transmitter is android mobile phone which placed on robot. By using Bluespp application in android phone we can control the Bluetooth module. The Bluetooth control mobile has limited range so this is the reason mobile is placed inside the robot and mobile phone will be control via internet by using computer. By using the team viewer software we can control robot from base station. Mobile wireless cam is used to live video streaming. GPS in android phone can also track the location so this can be used to aware the sense of new places. Text to speech converter in robot is used to communicate with the people near the robot. This robot has to work in all environments around the world without the actual involvement of human.

Keywords: Android, Raspberry pi controller, Pick and place arm, Robot, GPS.

## I. INTRODUCTION

Robots are smart machines that can be programmed and used in many areas. These robot are perform hard, by the controller. There are no robots are available with hazardous and accurate work to facilities our life and to increase the production. For new kind of this robot are used instead of human. Relevance of this type of robot is taking photographs, pick ad place the object or collecting the samples, convey the message with audio video streaming. The robot is designed to move as per the command given by the controller. There are no robots are available with the all features such as internet controlled, video streaming, collecting the samples and talk the peoples which are in front of the robot. There are most types of robots are available which are android controlled, pick and place, line follower. This can be controlled through the RF, DTMF, Bluetooth or internet. But to combine this all

This robot has to do work in any condition around the world without involvement of human. It has unique user id and password. For this purpose of robot is designed in such a way that is can be controlled through internet. As internet in robotics continuous to grow, robots are increasingly being integrated into everyday life.

The results of this integration are end-users possessing less and less technical knowledge of technology. In this case, the need for simplified, reliable and user-friendly robot design is of almost important. Controlling the robot includes moving in any direction, speaking with the people in front of the robot. This paper contains literature survey, methodology, information, results and finally conclusion.

## **II. OBJECTIVE**

The main aim of the paper is to control the robot from whole over the world. Internet is the one of the source which easily available whole the word. By this we can use robot as servant by sending where ever he wants and communicate with the new people easily. Controlling the direction of the robot includes the movement, collecting the samples and photographs and doing small thinks like talking with the people in front of there. Initially humanoid robot is planned to be design to establish both wireless communication between the mobile robot and remote base station and serial communication between the remote base stations.

## **III. LITERATURE REVIEW AND PROBLEMS**

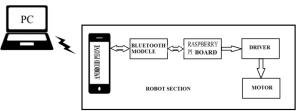
by the controller. There are no robots are available with the all features such as internet controlled, video which are in front of the robot. There are most types of robots are available which are android controlled, pick and place, line follower. This can be controlled through the RF, DTMF, Bluetooth or internet. But to combine this all features the circuit become more complex and the need more difficult coding to it. Conventionally, the wireless controlled robot uses such as RF, DTMF circuits which have drawbacks of limited working range, limited frequency range, and the limited controls. To get the video streaming a camera need to interface this is more expensive. To get the location of the robot we also need the GPS module to interface with the robot. To talk the robot in front of the people we need the text to speech converter on robot. The main part of the product is to send the all data from robot to base station we need GPRS module.

## **IV. METHODOLOGY**

Robot controlling using the Bluetooth module is easy and also implemented widely. Controlling the robot along with video streaming and robot voice through internet needs the GPRS module, web cam and text to speech converter which make the circuit and program more complex and bulky. For overcome these entire problem replace the all component with the android mobile phone. Which is placed on the robot and that mobile is controlled from any other mobile or PC through internet. Thus the robot is indirectly controlled through internet. Figure 1 shows block diagram of robot.

Android is a software stack for mobile devices that include an operating system, middleware and key application.

# **IJIREEICE**



Vol. 4, Issue 4, April 2016

Fig.1. Block diagram of Remote access of Raspberry pi robot via Internet.


Android boasts a healthy array of connectivity options, including Wi-Fi, Bluetooth ad wireless data over a cellular connection. Android provides access to a wide range of useful libraries and application that can be used to build rich applications. One of who is controlling the robot can view what is going in front of robot and specking to the people near by the robot. It can also show the position of the robot in the world map. This method has more flexibility because of huge range of application available in the android. Any of these applications can be downloaded from the Google play store and used to controlling the android phone from any other android phone or PC itself. Android is an operating system for mobile devices it is mostly used for cell phone, like Google's on galaxy nexus, as well as by other phone manufacturer.

# V. RESULTS AND SIGNIFICANCE OF WORK

The ultimate aim is to make the system reliable and portable. From the block diagram shown in the Figure 1the mobile placed in the robot which controls the robot by using remote access software. Team viewer software is used here as a remote access software here. Mobile sends Bluetooth signal to the Bluetooth module which is interface to the Raspberry pi board. Based on the programming code in the Raspberry pi board motors are activated for the respected commands received. Robot is totally made of D.C. motors so the programming is easy and torque is high. The robot is made to stand three wheels, which includes one free wheel. The hand is made from the hoist mechanism and D.C. motor. This hand is used to pick and place small things and collecting them. Mobile flash is used to as a head light so that can be controlled in the dark place also. Figure 2 shows the program flow in the Raspberry pi board.

Now detailed depiction of each step, Firstly Bluespp software is installed in mobile phone which is placed on the robot so as to send data serially to Bluetooth module interfaced with the raspberry pi board. Bluespp software gives the facility of scanning and selecting the receiving module as shown in fig 3. Bluespp also gives the competence of creating our own keypad.

To preferred module data can be transfer by using the key pad in the mobile. Bluetooth module is a simple 4 pin chip which can be easily interfaced. It has LED's to specify status also. Receiver and transmitter pins are connected to the UART of Raspberry pi board along with power supply. Raspberry pi board is programmed such that for every specific character received it has to give output through some GPIO pin which is connected to the driver which drives the motor.





Press and hold the button down to

नमोस्तते !!

Nokia C6-00

SHRAVANI .

NOKIA Lumia 800 (Pensieve)

Much extra software to be installed in the mobile on the robot is as QS team viewer, Robot voice translucent Screen. Team viewer is remote access software which can remotely control from any other PC. Screen of the system which is being controlled appears in the PC directly internet. The team viewer software is show in Figure 4.

3	TeamViewer		
Connection Extras Help	1 28	Meeting	
Allow Remote Control Plase tell your partner the following password if you would like to allow re- control. Your ID 123 45 Password Use your personal password to access computer from anywhere.	6 789 1234	Control Remote Computer Please enter your partner's ID in order to control the remote computer. Partner ID      Remote control File transfer VPN Connect to partner	
Ready to connect (secure connection	n)	John Doe »	

Fig.4. Team viewer screenshots.





INTERNATIONAL JOURNAL OF INNOVATIVE RESEARCH IN ELECTRICAL, ELECTRONICS, INSTRUMENTATION AND CONTROL ENGINEERING Vol. 4. Issue 4. April 2016

Transparent screen is application which continuously electronic devices. Power consumption in Raspberry pi streams the camera view in the background even if we are Board is 0.9W and in mobile is 1016.4mW. Instead of this operating on any other application. This is installed to get if all GPS, GPRS, Camera, Speaker, Microphone and the view in front of the robot continuously. Screen shots of Loud speaker are interfaced to some microcontroller as transparent screen are shown in figure 5.



Fig.5.Transparent screen screenshots.

Robot voice is a text to speech converter which talks as a robot by using this text which is typed in the mobile is spoken by it. By making the mobile registered in android device manager we can track the robot by using mobile GPS as shown in figure 6. The location is nearly to 7-10 meter equally.



Fig.6.Online GPS Tracking.

# VI. COMPARISON WITH LITERATURE REVIEW

Methodology is used here for the difference ad efficiency purpose. Area of implementation of raspberry pi board is small compare to logical element. In this method circuit consume the less power during session. Speed of video streaming is depends upon the capability of the camera it can also support high video streaming like skype application. According to as we studied electronic circuit, embedded circuit, GPS, GPRS, camera, audio speaker, microphone and loudspeaker attach externally. The complexity of the circuit is replace by simple smart android phone which having all these features. Figure 7 shows embedded circuit is complex with all GPS, GPRS, Camera, Speaker, Microphone and Loud speaker attached externally.

So power requirement for single android phone is much defense force instead of soldiers so that we can decrease less than any other electronic home appliances and the loss of lives. It could also be interfaced with the

arduino or ATMEGA separately.

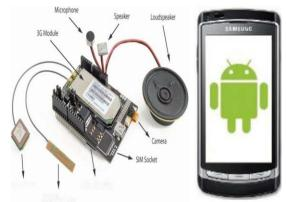


Fig.7. Circuit complexity and size comparison of embedded circuit and android mobile.

In that case ATMEGA controller itself dissipates 81mW for 5v supply and when all other modules are interfaced it dissipates more than 2000mW. In order to sensitivity and the accuracy the android software itself a platform where thousands of applications can be installed and played while in any other platform it increases complexity of robot. Below table show different methods used for remote access of robot included various parameter variations.

	Different technologies				
Parameter	neter RF DTMF		GPRS	Android	
Area	Less	Less	More	More	
Power	Low	Low	High	Low	
Speed	High	Moderate	Moderate	High	
Video	Yes	No	Yes,	Yes,	
			Moderate	High	
Range	Less	High	High	High	
Flexibility	No	No	No	Yes	
Portability	No	Yes	No	Yes	

## VII. CONCLUSION

The implementation of Remote access machine using Raspberry pi board through internet is successful. The communication between different modules is perfect without any interference. The design met all the required specifications. Eagle is the software tools used. The performance of the system is more efficient when methodology of placing an android phone on the robot instead of GPRS controlled robot. Remote access machine using Raspberry pi board working has been verified in the hardware along with in simulator. It can be concluded that placing android mobile in the robot and controlling it provides portability and flexibility.

#### **VIII. FUTURE SCOPE**

Number of robots could be at a time controlled by a single person and can do work professionally. It could be used in



INTERNATIONAL JOURNAL OF INNOVATIVE RESEARCH IN ELECTRICAL, ELECTRONICS, INSTRUMENTATION AND CONTROL ENGINEERING Vol. 4, Issue 4, April 2016

personal computer and video could be recorded and stored. It can be used in security systems for uninterrupted monitoring of an office or an industry. An autonomous robot can be created by maintaining a server at the system and analyzing the signals from the robot and providing the response to those signals.

## ACKNOWLEDGMENT

Our hearty gratitude to our mentor **Mrs. S.M.Bankar** who guided us in every step of making this method conceptualized. We would like to thank Electronic department who supported us and helped in implementing this robot hardware. Finally our thanks to college for providing excellent lab facilities and to our friends who encouraged us to complete this paper successfully.

## REFERENCES

- A.iEEE international Conference on, vol. 1, 2001, pp. 217-222 vol.1.A. Sekmen, Z. Bingul, V. Hombal, and S. Zein-Sabatto, "Human-robot interaction over the internet," in Southeastcon 2000. Proceedings of the iEEE, 2000, pp. 223-228.
- T. Jin, J. Lee, and H. Hashimoto, "Internet-based obstacle avoidance of mobile robot using a force-reflection," in intelligent Robots and Systems, 2004. (iROS 2004). Proceedings. 2004 iEEE/RSJ international Conference on, vol. 4, 2004, pp. 3418-3423.
- W. Wei, Y. Pan, and K. Furuta, "Internet-based tele-control system for wheeled mobile robot," in Mechatronics and Automation, 2005 Ieee international Conference, vol. 3,2005, pp. 1151-1156 Vol. 3.
- 4) T. M. Chen and R. Luo, "Multi sensor based autonomous mobile robot through internet control," in industrial Electronics, Control and instrumentation, 1997. iECON 97. 23rd international Conference on, vol. 3, 1997, pp. 1248-1253 vol.3.
- 5) J.-H. Oh, D. Hanson, W.-S. Kim, I. Y. Han, J.-Y. Kim, and I.-W. Park, "Design of android type humanoid robot albert hubo," in intelligent Robots and Systems, 2006 iEEE/RSJ international Conference on, 2006, pp 1428-1433.
- Q. Wang, W. Pan, and M. Li, "Robot's remote real-time navigation controlled by smart phone," in Robotics and Biomimetics (ROBiO), 2012 iEEE international Conference on, 2012, pp. 2351-2356.
- K. Yeoh and H. L. Wong, "Web-based remote navigational robot for multiclass human-robot interaction," in Sustainable Utilization and Development in Engineering and Technology (STUDENT), 2012 iEEE Conference on, 2012, pp. 170-175.

#### BIOGRAPHIES



**Dindore Onkar Laxmikant** pursing B.E. degree in electronics from SFP University, Pune, Maharashtra, India. Research interests are in robotics and mobile communication.



**Jadhav Rohit V.** pursing B.E. degree in electronics from SFP University, Pune, Maharashtra, India.



**Godse Priyanka A.** pursing B.E. degree in electronics from SFP University, Pune, Maharashtra, India.